WL01.3001.12.B



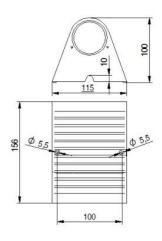
Description

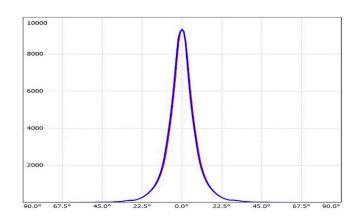
Single body wall luminaire for indoors and outdoors, also harsh environments. No visible hardware. Made of solid bronze (more than 90% copper). Narrow beam(NB)TIR-lens made of PMMA. High power LED. Different light distributions and colour temperatures can be achieved with accessory filters.

Clear covers made of 10mm thick PMMA sealed with Silicone gaskets.

Mounted to any flat surface with ST4.8 wood screws







LED Lamp1Luminous Flux1456 lmColour temperature3000 KCRI80MacAdam Ellipse3 StepNominal Power10WBeam Angle12°

Ingress Protection IP66
Impact Protection IK10

Body Solid bronze (> 90% copper)

Weight 1.6 kg

Finish Power coat finish in white RAL9016, grey RAL9006 or black 9005

Line Voltage 100 ~ 270V / 50-60Hz

Electrical Gear IP67 LED Driver in a thermally separated compartment

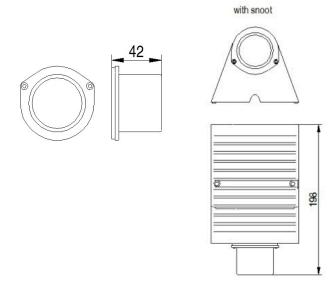
WL01.3001.12.B



Optical Accessories

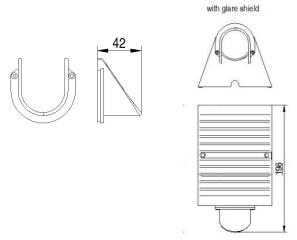
Snoot Bronze

Spektor_49 Snoot



Glare Shield Bronze

Spektor_49 Glare Shield



WL01.3001.12.B



Optical Accessories

Lenses and Filters

Spektor_49 Lenses and Filters and Honeycomb Louvre





